# Emergency Departments. Commonwealth of Virginia Joint Commission on Health Care

Mark E. Miller, PhD

Executive Vice President of Health Care, Arnold Ventures

November 16, 2021

### **Conflicts of Interest.**

- I have no financial conflicts of interest.
- Opinions expressed are solely my own and do not necessarily express the views or opinions of my current or previous employers.

### **Arnold Ventures Health Care.**

**Arnold Ventures** is a philanthropy dedicated to addressing some of the most pressing problems in the United States.

**Health Care Objective** > Reduce health care spending for patients, employers, and taxpayers while maintaining access to needed, high-quality care and supporting health care delivery system reform.

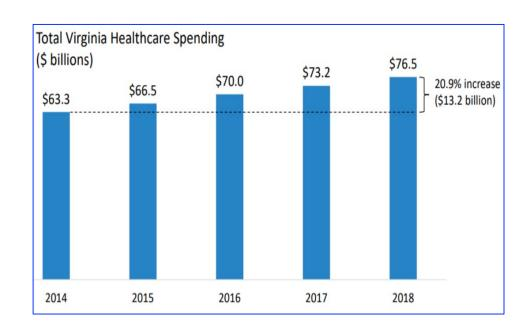
Commercial	Drug prices/ FDA	Provider Payment	Care for complex
sector prices	clinical trials	Incentives/	populations
		Medicare	
		Sustainability	

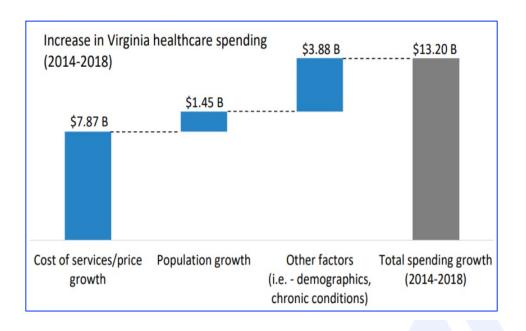
## Approach to Creating Change.

- > Research
- > Policy development
- > Technical assistance and education
- > Visibility and dissemination (communications)

## Health Care Spending in Virginia: Growth.

- > Health care spending increased 20.9% between 2014 and 2018.
- > Growth driven by increased cost of services.





## Health Care Spending in Virginia: Consumer Impact.

- > Premiums and deductible increases outpaced total health care spending growth between 2014 and 2018.
  - > Premiums in Virginia's individual market increased by 96.7%.
  - > Median deductible for QHPs on Virginia's individual market went up 34%.
- > Price of Virginia hospital systems relative to Medicare in 2018.
  - > Total: 285%.
  - > Inpatient: 296%.
  - > Outpatient: 263%.

## Provider Prices: Arnold Ventures Research/Policy Resources.

- > Arnold Ventures Policy Priorities.
  - > Surprise Medical Billing
  - > Transparency
  - > Anticompetitive Contracting
  - > Merger Oversight
  - > Rate Regulation
  - > Public Option
  - > Global Budgets
- Other Organizations to Help States.
  - > National Academy for State Health Policy
  - > Johns Hopkins University
  - > UC Hastings

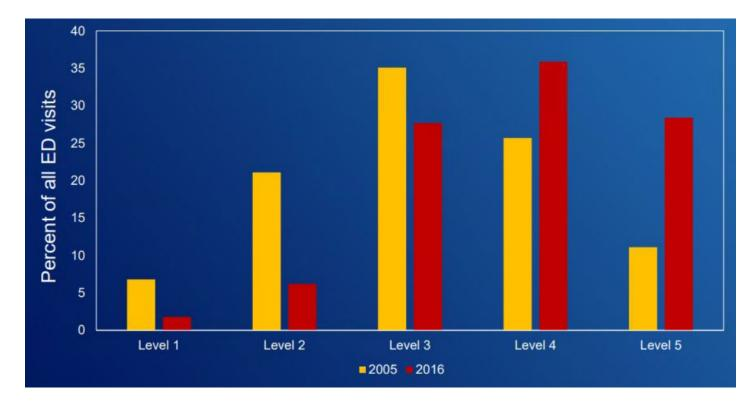
- > Hospital Consolidation and Prices.
  - > Selected Articles
    - > It's Still The Prices, Stupid: Why The US Spends So Much on Health Care, And A Tribute to Uwe Reinhardt - Gerard A. Anderson et al., 2019
    - > What We Know About Provider Consolidation
    - Karyn Schwartz et al., 2020
  - > Organizations
    - > RAND Corporation
    - > Urban Institute
    - > Committee for a Responsible Federal Budget

### **Emergency Departments.**

- > Factors previously discussed by the Commission.
  - > National data indicate that ED visits are more than six times more expensive than primary care visits for the same conditions.
    - > 30% of ED visits could have been treated in a primary care or other ambulatory settings, per national claims analyses.
  - > Free standing EDs increase access to care but are higher cost than alternate settings.
  - > The 'intensity' of ED claims billed nationally and in Virginia is increasing.

## Coding.

- > Each ED visit is coded into one of five levels; payments vary upon level.
- > Hospitals use internal guidance; national ED coding guidelines not used.



## Upcoding.

- > Fact Set/Issues.
  - > Little change in conditions treated in EDs.
  - > Change in severity unlikely to explain variation in coding.
    - > Migration to Urgent Care Centers (UCCs).
    - > Even if all migration was for low acuity patients, does not explain coding shifts in EDs.
  - > Spending increased faster than utilization, suggesting upcoding is a driver.
  - > Anecdotal evidence of private equity encouraging upcoding and use of EDs.
- > Policy Solutions.
  - > Establish uniformity of coding to avoid hospitals setting their own rules.
  - > Provide incentives to avoid ED use.

## Hospital Affiliated Emergency Departments - Medicare.

- > On-campus EDs and off-campus EDs within 35 miles of affiliated hospital:
  - > Medicare pays full ED rates for hospital-affiliated EDs open 24/7.
  - > Medicare pays 70% of ED rates for EDs open less than 24/7.
- > Off-campus EDs beyond 35 miles of affiliated hospital:
  - > Medicare reimburses as physician office (cannot bill ED facility charge).
- > Remember, EDs and UCCs will generally submit both a facility and a physician bill.

## Hospital Affiliated Emergency Departments.

- > Fact Set/Issues.
  - > Use and spending were increasing.
  - > Not all EDs see the same level of patient severity; some operate as a true ED, others as a less intense ED, others provide UCC-level care.
    - > 1/3 of care in EDs is non-urgent or UCC-level care.
  - > Off-campus EDs generally have less complex patients, generally operate less than 24/7.
  - > Can be a source of surprise medical billing.
- > Policy Solutions.
  - > Adjust payment incentives.
    - > Reimburse all on-campus, hospital affiliated EDs at 100% of rates.
  - > Reimburse all off-campus EDs at 70%, regardless of distance from affiliated hospital or 24/7 status.
  - > Measure avoidable ED utilization as performance measure if HMO, system, etc.

## Unaffiliated Emergency Departments.

- > Fact Set/Issues.
  - > Rapid growth primarily in urban, affluent areas. Provide less care for Medicaid and uninsured populations.
  - > Patient severity falls between on-campus EDs and UCCs.
  - > Lower stand-by costs than on-campus EDs.
  - > Medicare pays as a physician office.
  - > Commercial sector likely reimburses both facility and physician payments.
  - > Can be a source of surprise medical billing.
- > Policy Solution.
  - >Pay as physician office or UCC.

## **Urgent Care Centers.**

- > Fact Set/Issues.
  - > Growing number of facilities.
  - > 2/3 are independent; 1/3 are hospital affiliated.
  - > Patient severity similar to physician office (e.g. cough; UTI; sinus infection).
  - > Independent UCCs paid as physician offices.
  - > Hospital-affiliated UCCs reimbursed for facility and physician claims.
    - > Most likely 70% of rates because open less than 24/7.
- > Policy Solution.
  - > Pay as physician office regardless of hospital affiliation.

### Rural Areas.

- > Issue.
  - > Special case for isolated communities unable to support a fully operating hospital.
- > Policy Solution.
  - > EDs integrated with a primary care practice and with ambulances.
  - > Pay ED rates at 100% regardless of 24/7 operating status.

Mark E. Miller, PhD Executive Vice President of Health Care, Arnold Ventures <a href="mmiller@arnoldventures.org">mmiller@arnoldventures.org</a> 202.854.2863



#### **Arnold Ventures Commercial Pricing Fact Sheet**

#### Health care spending in the U.S. is much higher than other developed countries and growing at an unsustainable rate.

- Health care spending in the U.S. was 17.7% of the GDP in 2018 and projected to increase to 19.7% by 2028.<sup>1,2</sup> This means that roughly one in every five dollars in the US economy will be spent on health care.
- U.S. per capita health spending was \$9,892 in 2016 25% higher than the next highest, Switzerland, 108% higher than Canada, and 145% higher than the OECD median.<sup>2</sup>
- If the U.S spent at the levels of Switzerland, it would have saved at least \$630 billion in health care spending.<sup>2</sup>

#### Americans pay more money for the same health care services than people in other developed countries.

- The average price of a caesarean section in the U.S. is \$16,106, while in Australia it is only \$7,901.3
- The average price of an MRI in the U.S. is \$1,119—double the price in Switzerland.<sup>3</sup>
- The average price of an appendectomy is \$15,930, which is double the price in the U.K. (\$8,009) and five times the price in Australia (3,814).3

#### These higher prices are the cause of higher health care spending in the U.S. compared to other countries, rather than other factors such as higher utilization or an aging population.

- The U.S. spent approximately twice as much as other high-income countries on medical care, but health care utilization rates were roughly similar to those in other countries.<sup>4</sup>
- The U.S. has fewer physicians and hospital admissions per 1,000 population, fewer physician visits per capita, and fewer acute care days per capita compared to other OECD countries.<sup>4</sup>
- The U.S. does not have a significantly higher number of specialists nor a significantly higher aging population than comparable countries.<sup>4</sup>

#### High health care prices are a particular concern in the private insurance market, because commercial payers have much less ability to control rising prices than government payers.

- Per enrollee spending for employer-sponsored insurance grew more than twice as much as Medicare spending per enrollee from 2008 to 2018.<sup>5</sup>
- The prices hospitals charge commercial payers far exceed the cost of care. On average, hospital prices in the private insurance market are about 150% of their costs.<sup>6</sup>
- A recent study found that on average hospitals charge the privately insured 241% of what Medicare would have paid, with hospitals at the high end charging prices ranging from 350% to more than 400% of Medicare.<sup>7</sup>
- Between 2014 and 2018, prices accounted for three-quarters of spending growth for people with employer-sponsored insurance after accounting for inflation. Utilization during this five-year period grew 3.1% while prices increased 15.0%.8

The prices providers charge the privately insured are not only high but vary widely across provider markets and even across providers in the same market. A significant portion of this variation reflects market power, not quality or underlying costs.

- In El Paso, TX, the price of a blood test can range from less than \$144 (10th percentile) to more than \$952 (90th percentile) depending on the provider you visit. In Baltimore, MD, the same range is only \$22 to \$37 for a blood test.9
- The median price of a C-section in the greater Boston area was \$11,827 but ranged from \$5,739 at the 10th percentile to \$23,836 at the 90th percentile, a difference of more than \$18,000 depending on the hospital.<sup>9</sup>



• In some states (MI, PA, NY, and KY), hospitals charge the privately insured 150-200% of Medicare rates on average. In other states (CO, MT, WI, ME, WY, and IN), prices range from 250-300+% of Medicare.<sup>7</sup>

#### The employer-sponsored insurance market covers roughly half of all Americans, who ultimately bear the brunt of rising health care prices.

- One way employers have responded to the rising costs of health care is by shifting part of the cost onto their employees through higher deductibles. Between 2014 and 2019, the percentage of covered workers with an annual deductible of \$2,000 or more for single coverage increased from 18% to approximately 28%.<sup>10</sup>
- Employers have also increased premiums for their employees in response to higher health care costs. The average amount employees pay for family coverage increased more than 70% from 2009 to 2019.<sup>10</sup>
- Economists have connected rising health care costs to workers' wages—money that would have gone to higher wages has instead gone toward the cost of providing health benefits. Between 2007 and 2017, average out-of-pocket spending for people with large employer plans grew 58%, more than double the increase in wages (27%) during the same period.<sup>11</sup>
- The result of these trends: the median household in the U.S. pays more to hospitals than to the Internal Revenue Service (IRS), 15.2% and 13.5% respectively.<sup>12</sup>

#### Consolidation in the health care industry is an important driver of high prices.

- Providers are increasingly consolidated, leading to uncompetitive markets where providers have more market power to demand higher prices. Nearly 90% of health care provider markets are categorized as highly or super concentrated, according to U.S. Federal Trade Commission (FTC) standards.<sup>13</sup>
- Many studies have documented an increase in commercial health care prices ranging from 6% to as high as 65% following consolidation.<sup>14,15</sup> However, not only merged hospitals increase prices—their nearby competitors raise their prices as well. In one study, a neighboring hospital increased prices by 17%.<sup>16,17</sup>

#### Providers have justified consolidation by saying it improves quality, but the data shows otherwise.

- Although provider consolidation results in price increases, it does not result in associated gains in
  quality. Most studies have shown little to no effect on quality, with some studies even showing that
  quality decreased.<sup>18,19,20,21</sup>
- Consolidated health care markets have been linked to worse health outcomes. One study conducted by the FTC found that when cardiology markets are concentrated, cardiology patients are more likely to have heart attacks, visit the emergency room, be readmitted to the hospital or die.<sup>22</sup>

### Despite the evidence on consolidation, providers argue the real reason commercial prices are high is to compensate for low Medicare/Medicaid reimbursements that do not adequately cover their costs—but this is not true.

- Medicare Payment Advisory Commission (MedPAC) analyses have found that when hospitals receive
  high commercial payments, they have higher costs per patient.6 This suggests that hospital costs
  are higher when they have more money to spend and less incentive to cut costs, making Medicare
  payment rates appear as if they do not adequately cover these costs. These analysis have also found
  the reverse is true—when hospitals experience greater financial pressure, they have more incentive
  to constrain costs and thus Medicare payment rates appear appropriate.
- For example, hospitals with low private payer profits between 2009 and 2013 had a cost per case that was 9% less than the national median and generated an overall Medicare profit margin of 6%. In contrast, hospitals with high private payer profits over the same period had a cost per case that was 2% above the national median and generated an overall Medicare profit margin of -8%.<sup>23</sup>



- <sup>1</sup> Centers for Medicare and Medicaid, Office of the Actuary. 2020. National Health Expenditure Projections 2019-2028. https://www.cms.gov/files/document/nhe-projections-2019-2028-forecast-summary.pdf
- <sup>2</sup> Anderson, Gerard, Peter Hussey, Varduhi Petrosyan. 2019. "It's Still The Prices, Stupid: Why The US Spends So Much On Health Care, And A Tribute To Uwe Reinhardt." Health Affairs Vol 38. No. 1. https://www.healthaffairs.org/doi/10.1377/hlthaff.2018.05144
- <sup>3</sup> Kamal, Rabah, Cynthia Cox. 2018. "How do healthcare prices and use in the U.S. compare to other countries?" Peterson-Kaiser Health System Tracker. https://www.healthsystemtracker.org/chart-collection/how-do-healthcare-prices-and-use-in-the-us-compare-to-other-countries/#item-start
- <sup>4</sup> Papanicolas, Irene, Liana Woskie, Ashish Jha. 2018. "Health Care Spending in the United States and Other High-Income Countries." JAMA 2018; 319(10):1024–1039. https://jamanetwork.com/journals/jama/article-abstract/2674671
- <sup>5</sup> Centers for Medicare and Medicaid, Office of the Actuary. 2019. Historical National Health Expenditures through 2018. https://www.cms.gov/Research-Statistics-Data-and-Systems/Statistics-Trends-and-Reports/NationalHealthExpendData/NationalHealthAccountsHistorical
- <sup>6</sup> Medicare Payment Advisory Commission Staff. 2016. "Meeting Highlight: Hospital Consolidation and Its Implications for Medicare." The MedPAC Blog (blog). Medicare Payment Advisory Commission. http://medpac.gov/-blog-/medpacblog/2016/11/15/meeting-highlight-hospital-consolidation-and-its-implications-for-medicare
- <sup>7</sup> White, Chapin, Christopher Whaley. 2019. "Prices Paid to Hospitals by Private Health Plans are High Relative to Medicare and Vary Widely." *RAND Corporation*. https://www.rand.org/pubs/research\_reports/RR3033.html
- <sup>8</sup> Hargraves, John, Jeannie Biniek, Jason Fehr. 2020. "2018 Health Care Cost and Utilization Report." *Health Care Cost Institute*. <a href="https://healthcostinstitute.org/images/pdfs/HCCI">https://healthcostinstitute.org/images/pdfs/HCCI</a> 2018 Health Care Cost and Utilization Report.pdf
- <sup>9</sup> Kennedy, Kevin, William Johnson, Sally Rodriquez, and Niall Brennan. 2019. "Past the Price Index: Exploring Actual Prices Paid for Specific Services by Metro Area." Health Care Cost Institute. https://healthcostinstitute.org/hcci-research/hmi-2019-service-prices
- <sup>10</sup> Claxton, Gary, Matthew Rae, Anthony Damico, Gregory Young, Daniel McDermott, Heidi Whitmore. 2019. "2019 Employer Health Benefits Survey." Kaiser Family Foundation. http://files.kff.org/attachment/Report-Employer-Health-Benefits-Annual-Survey-2019
- 11 Rae, Matthew, Rebecca Copeland, and Cynthia Cox. 2019. "Tracking the Rise in Premium Contributions and Cost-Sharing for Families with Large Employer Coverage." Kaiser Family Foundation. https://www.healthsystemtracker.org/brief/tracking-the-rise-in-premium-contributions-and-cost-sharing-for-families-with-large-employer-coverage/
- 12 Roy, Avik. 2019. "Improving Hospital Competition: A Key to Affordable Health Care." The Foundation for Research on Equal Opportunity. https://freopp.org/improving-hospital-competition-a-key-to-affordable-medicine-343e9b5c70f
- <sup>13</sup> Fulton, Brent, Daniel Arnold, Richard Scheffler. 2018. "Market Concentration Variation of Health Care Providers and Health Insurers in the United States." *To the Point* (blog). The Commonwealth Fund, https://www.commonwealthfund.org/blog/2018/variation-healthcare-provider-and-health-insurer-market-concentration
- <sup>14</sup> Cooper, Zack, Stuart Craig, Martin Gaynor, John Van Reenen. 2019. "The Price Ain't Right? Hospital Prices and Health Spending on the Privately Insured." *Quarterly Journal of Economics* 2019; 134(1):51–107. https://doi.org/10.1093/qje/qjy020
- 15 Capps, Cory, David Dranove. 2004. "Hospital Consolidation and Negotiated PPO Prices." Health Affairs. Vol 23. No. 2 https://www.healthaffairs.org/doi/full/10.1377/hlthaff.23.2.175
- <sup>16</sup> Dafny, Leemore. 2009. "Estimation and Identification of Merger Effects: An Application to Hospital Mergers." *Journal of Law and Economics*. Vol 52. No. 3 <a href="https://www.journals.uchicago.edu/doi/abs/10.1086/600079">https://www.journals.uchicago.edu/doi/abs/10.1086/600079</a>
- <sup>17</sup> Vita, Michael, Seth Sacher. 2001. "The Competitive Effects of Not-for-Profit Hospital Mergers: A Case Study." The Journal of Industrial Economics 2001; 49(1):63-84. https://www.jstor.org/stable/3569746
- 18 Kessler, Daniel, Jeffrey Geppert. 2005. "The Effects of Competition on Variation in the Quality and Cost of Medical Care." Journal of Economics and Management Strategy. Vol 14. No. 3. https://onlinelibrary.wiley.com/doi/abs/10.1111/j.1530-9134.2005.00074.x
- <sup>19</sup> Romano, Patrick, David Balan. 2011. "A Retrospective Analysis of the Clinical Quality Effects of the Acquisition of Highland Park Hospital by Evanston Northwestern Healthcare." International Journal of the Economics of Business 2011; 18(1):45-64. https://doi.org/10.1080/13571516.2011.542955
- <sup>20</sup> Short, Marah, Vivian Ho. 2019. "Weighing the Effects of Vertical Integration Versus Market Concentration on Hospital Quality." *Medical Care Research and Review*. https://doi.org/10.1177/1077558719828938
- <sup>21</sup> Beaulieu, Nancy, Leemore Dafny, Bruce Landon, Jesse Dalton, Ifedayo Kuye, Michael McWilliams. 2020. "Changes in Quality of Care after Hospital Mergers and Acquisitions." The New England Journal of Medicine. https://www.nejm.org/doi/full/10.1056/NEJMsa1901383
- <sup>22</sup> Koch, Thomas, Brett Wendling, Nathan E. Wilson. 2018. "Physician Market Structure, Patient Outcomes, and Spending: An Examination of Medicare Beneficiaries." *Health Services Research*. Vol 53. No. 5. <a href="https://www.ncbi.nlm.nih.gov/pubmed/29355928e">https://www.ncbi.nlm.nih.gov/pubmed/29355928e</a>
- <sup>23</sup> Medicare Payment Advisory Commission. March 2016 Report to Congress. <a href="http://medpac.gov/docs/default-source/reports/chapter-3-hospital-inpatient-and-outpatient-services-march-2016-report-pdf">http://medpac.gov/docs/default-source/reports/chapter-3-hospital-inpatient-and-outpatient-services-march-2016-report-pdf</a>



#### Resources of Interest to The Commonwealth of Virginia Joint Commission on Health Care

#### **Arnold Ventures Materials:**

- AV Commercial Pricing Fact Sheet. (see attached)
- AV Surprise Billing Fact Sheet. <a href="https://craftmediabucket.s3.amazonaws.com/uploads/AV-Surprise-Billing-Fact-Sheet.pdf">https://craftmediabucket.s3.amazonaws.com/uploads/AV-Surprise-Billing-Fact-Sheet.pdf</a>
- AV Policy Focus: Commercial Sector Prices.

https://craftmediabucket.s3.amazonaws.com/uploads/AVCommercial-Prices-Policy-Sheet-v2.pdf

While our "Prices Policy Focus" is generally more federally focused, there are a number of analogous policies that states could pursue to address high hospital and provider process. We also pursue other relevant state-specific policies that are not captured in this document (e.g., cost-growth benchmarks). For more information on these policies, <u>NASHP</u> has a number of <u>resources</u> and <u>model legislation</u> related to cost-growth benchmarks, facility fees, reference pricing (particularly for state employee health plans), and other policies, like prohibiting anticompetitive contracting terms.

#### **Spending in Virginia:**

- Total Healthcare Spending in Virginia. Commonwealth of Virginia Joint Commission on Health Care, Oct. 2020, http://jchc.virginia.gov/Health%20Care%20Spending%202020%20SW%20Edits%20-%2010-15-
  - 20.pdf.

    Wholey Christopher M. et al. Nationwide Evaluation of Health Care Prices Raid by Private
- Whaley, Christopher M., et al. Nationwide Evaluation of Health Care Prices Paid by Private Health Plans, RAND Corporation, 2020, https://www.rand.org/pubs/research\_reports/RR4394.html.

#### **Hospital Consolidation and Prices Resources:**

- Schwartz, Karyn, et al. "What We Know About Provider Consolidation." KFF, 2 Sept. 2020, https://www.kff.org/health-costs/issue-brief/what-we-know-about-provider-consolidation/.
- Anderson, Gerard F., et al. "It's Still the Prices, Stupid: Why the US Spends so Much on Health Care, and a Tribute to Uwe Reinhardt." Health Affairs, 1 Jan. 2019, <a href="https://www.healthaffairs.org/doi/10.1377/hlthaff.2018.05144">https://www.healthaffairs.org/doi/10.1377/hlthaff.2018.05144</a>.

#### **Relevant MedPAC Reports:**

- Medicare Payment Advisory Commission, 2019, June 2019 Report to The Congress: Medicare
  and the Health Care Delivery System, <a href="http://www.medpac.gov/docs/default-source/reports/jun19\_medpac\_reporttocongress\_sec.pdf?sfvrsn=0">http://www.medpac.gov/docs/default-source/reports/jun19\_medpac\_reporttocongress\_sec.pdf?sfvrsn=0</a>.
- Medicare Payment Advisory Commission, 2018, June 2018 Report to The Congress: Medicare
  and the Health Care Delivery System, <a href="http://www.medpac.gov/docs/default-source/reports/jun18">http://www.medpac.gov/docs/default-source/reports/jun18</a> medpacreporttocongress rev nov2019 note sec.pdf?sfvrsn=0



- Medicare Payment Advisory Commission, 2017, June 2017 Report to The Congress: Medicare
  and the Health Care Delivery System, <a href="http://www.medpac.gov/docs/default-source/reports/jun17">http://www.medpac.gov/docs/default-source/reports/jun17</a> reporttocongress sec.pdf?sfvrsn=0
- Medicare Payment Advisory Commission, 2016, June 2016 Report to The Congress: Medicare
  and the Health Care Delivery System, <a href="http://www.medpac.gov/docs/default-source/reports/june-2016-report-to-the-congress-medicare-and-the-health-care-delivery-system.pdf?sfvrsn=0">http://www.medpac.gov/docs/default-source/reports/june-2016-report-to-the-congress-medicare-and-the-health-care-delivery-system.pdf?sfvrsn=0</a>

#### Other Resources of Interest:

- "Bill of the Month." Kaiser Health News and NPR, <a href="https://khn.org/news/tag/bill-of-the-month/">https://khn.org/news/tag/bill-of-the-month/</a>.
- Bichell, Rae Ellen. How Billing Turns a Routine Birth into a High-Cost Emergency. Kaiser Health News, 27 Oct. 2021, <a href="https://khn.org/news/article/how-billing-turns-a-routine-birth-into-a-high-cost-emergency/">https://khn.org/news/article/how-billing-turns-a-routine-birth-into-a-high-cost-emergency/</a>.
- Hancock, Jay, and Elizabeth Lucas. 'UVA Has Ruined Us': Health System Sues Thousands Of Patients, Seizing Paychecks And Claiming Homes. Kaiser Health News, 10 Sept. 2019, <a href="https://khn.org/news/uva-health-system-sues-patients-virginia-courts-garnishment-liens-bankruptcy/">https://khn.org/news/uva-health-system-sues-patients-virginia-courts-garnishment-liens-bankruptcy/</a>.
- Hancock, Jay. UVA Health Will Wipe Out Tens of Thousands of Lawsuits Against Patients. Kaiser Health News, 20 Apr. 2021, <a href="https://khn.org/news/article/uva-health-will-wipe-out-tens-of-thousands-of-lawsuits-against-patients/">https://khn.org/news/article/uva-health-will-wipe-out-tens-of-thousands-of-lawsuits-against-patients/</a>.